

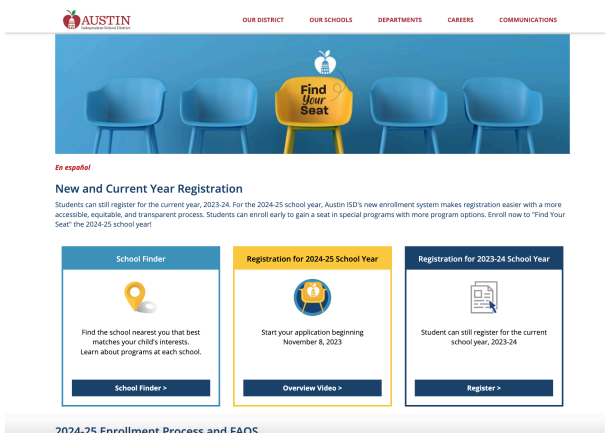


Manual de Apoyo a las Familias Para el Proceso de Matriculación

Por favor siga los pasos en esta guía para inscribir a su estudiante en el año escolar 2024-25. Si tiene alguna pregunta, favor de llamar al **(512) 414-SEAT (7328)**

Paso 1: Ingrese al sitio web de inscripción de Austin ISD

Vaya a: <https://www.austinisd.org/enroll>



Paso 2: Las familias que ya pertenecen a Austin ISD, deben ingresar sus credenciales de identificación en el portal para padres de familia para iniciar sesión.

Se les dirigirá al portal para padres de familia para iniciar sesión.


También pueden acceder directamente desde el portal para padres de familia y hacer clic en el ícono de Enroll Austin.



Enroll for the 2024-2025 School Year


Enter your email in order to login into Enroll Austin ISD.


Continue


 Dashboard


Bookmarks


Looking for something else? [See all Applications](#)



Test - Enroll Austin Parent...



AISD Help



AISD Student Registration



BLEND (Canvas)



BLEND Family Tour


Frontline SIS Self-Serve (...)


My Messages


Online Student Transfer Request


Student Documentation


Add Bookmark

Paso 2: Las familias que sean nuevas en el distrito, deberán ingresar el correo electrónico que deseen utilizar para registrar a su estudiante, y seleccionar Continuar.

Se les pedirá crear una cuenta. Completen todos los campos y hagan clic en Continuar.



Enroll for the 2024-2025 School Year

Enter your email in order to login into Enroll Austin ISD.


Continue



En Español | [Select Language](#)

Create Account

Please create your account by filling out the information below.

lhardmantest@gmail.com☐ I'm not a robot 
reCAPTCHA
Privacy - Terms

Back Continue

Paso 3: Complete la Información del Padre/Tutor


En el caso de los padres/tutores que ya son parte del distrito, algunos de estos datos ya estarán completados.

Los nuevos padres/tutores, deberán completar todos los campos de este formulario.

La dirección ingresada aquí será la dirección que se utilizará para los estudiantes añadidos.

Puede volver y actualizar la información de esta página en cualquier momento.

[HOME](#) [PARENT/GUARDIAN INFORMATION](#) [NEXT STEPS](#) [ANNUAL FORMS](#) [LOGOUT](#)

 **Parent/Guardian Information**

Please enter your information below in order to finish creating your Parent/Guardian account.

First Name
Lily

Middle Name

Last Name
Hardman


Title
--None--

Generation
--None--

Date of Birth
5/17/1995
[9/20/2023]

Cell Phone
(703) 123-1234

Email
lhardman@salesforce.com


Permission to receive text messages ☐ 

Home Phone

Work Phone

Do any of your students have a parent or guardian who is an AISD Employee?
No

Home Address

Experiencing homelessness/displacement ☐ 

Address
2108 BARTON HILLS DR

Apt #

City
AUSTIN

State
TX

Zip Code
78704

Mailing Address Different than Home?
No

Back

Save

Paso 4: Visite la página web de Enroll Austin.

Una vez completada la información, se le dirigirá a la página de inicio.

Las principales características de esta página son:

- una Barra de Navegación con pestañas del portal
- un texto de bienvenida que le brinda información incluyendo las instrucciones para el portal y las próximas fechas importantes
- una sección de *My Students* (Mis Estudiantes) con un recuadro de acceso para cada estudiante.

Welcome to Enroll Austin!

There is no preference given to an application submitted earlier than another application within Priority Registration.

To apply to a school for the 2024-2025 school year, please proceed by clicking on the "Start" button for your student below.

If you have an existing Austin ISD student who is not linked to your account, please click to "add them to your account" on the bottom of the page.

The Enroll Austin application window is open from November 8th to February 6th.

Enroll

All applications for School Year 2024-2025 must be complete by **February 6, 2024** to be considered in the Priority Registration assignment process.

Assignment Results

All applicants will be notified of the results of the Priority Registration for the Enroll Austin process the **week of March 4th**.

Annual Forms

Parents will be required to complete their annual forms process for School Year 2024-2025 as seats are confirmed.

My Students

2024-2025 School Year

Priority Registration
In Progress

Edit

2024-2025 School Year

Priority Registration
In Progress

Edit

2024-2025 School Year

Priority Registration
In Progress

Edit

Paso 5: Las familias que ya sean parte de Austin ISD, pueden agregar a su estudiante si no aparece en el portal.


Los alumnos actualmente registrados deberán aparecer automáticamente en su panel de control. Sin embargo, si alguno no aparece, pueden agregarlo.

En la sección de *My Students* (Mis Estudiantes), encuentre la pregunta "*Missing a Current Austin ISD Student*" ("Falta un Estudiante Actualmente Inscrito en Austin ISD") y

haga clic en la frase hipervinculada “*add them to your account*” (“agregarlo a su cuenta.”)

Current Austin ISD Student

Complete the following information if your student currently attends a school within the district or has ever attended a school within the district. You will need your student's ID number. If you do not have your student's ID number, please contact your child's campus. If your student has never been to a school within the district, please return to the previous page and click "Enroll a New Student".

Student First Name	Student Last Name	
<input type="text"/>	<input type="text"/>	
Student Date of Birth	Student Gender	Student Frontline Id 
<input type="text" value="MM/DD/YYYY"/>	<input type="text" value="--None--"/>	<input type="text"/>

BackSubmit

© 2023 Austin Independent School District


My Students

New Student?

If your child has never before attended a Austin ISD School, you can add them to your account and start their application.

Enroll a New Student

Missing a Current Austin ISD student?

If your child is a current Austin ISD student but is not on your dashboard, [add them to your account.](#) 

Paso 5: Agregar a un estudiante nuevo

En la sección de My Students (Mis Estudiantes), localice el recuadro azul *New Student* (Estudiante Nuevo) y seleccione *Enroll a New Student* (Inscribir a un Nuevo Estudiante)


■ My Students

New Student?

If your child has never before attended a Austin ISD School, you can add them to your account and start their application.

[Enroll a New Student](#)

Missing a Current Austin ISD student?

If your child is a current Austin ISD student but is not on your dashboard, [add them to your account.](#) 

Paso 6: Complete la Información Básica del Estudiante

Complete todos los campos y seleccione *Next* (Siguiente).

Enroll a New Student

Complete the following information if your student does not currently attend any school within the district. If your student does currently attend a school within the district, please return to the previous page and click "Add Them To Your Account."

Student First Name


Student Middle Name

Student Last Name

Student Generation

Student Date of Birth

Student Gender

Student's Current Grade 

Student's Grade Next Year

☐ My student was previously enrolled in Austin ISD

[Back](#)

[Save](#)

Paso 7: Comience a elaborar la solicitud

De la página de inicio de su tablero, los padres pueden hacer clic en el botón de *Start* (Inicio) en el recuadro del estudiante para el cual desean comenzar a elaborar la solicitud.

Welcome to Enroll Austin!

There is no preference given to an application submitted earlier than another application within Priority Registration.

To apply to a school for the 2024-2025 school year, please proceed by clicking on the "Start" button for your student below.

If you have an existing Austin ISD student who is not linked to your account, please click to "add them to your account" on the bottom of the page.

The Enroll Austin application window is open from November 8th to February 6th.

Enroll

All applications for School Year 2024-2025 must be complete by **February 6, 2024** to be considered in the Priority Registration assignment process.

Assignment Results

All applicants will be notified of the results of the Priority Registration for the Enroll Austin process the **week of March 4th**.

Annual Forms

Parents will be required to complete their annual forms process for School Year 2024-2025 as seats are confirmed.

My Students

2024-2025 School Year

Priority Registration
In Progress

Edit

2024-2025 School Year

Priority Registration
In Progress

Edit

2024-2025 School Year

Priority Registration
In Progress

Edit

Después del Paso 7, deberá elegir una de las dos opciones:

1. Asistir a la escuela local o continuar en el mismo programa en el que está inscrito(a) actualmente o
2. Solicitar la admisión en hasta siete escuelas o programas diferentes. Esto incluye los programas que requieren solicitud de admisión y lo que antes se conocía como transferencias.

Por favor, siga las instrucciones para la opción de su preferencia.


Paso 8, Opción 1: Inscribirse en la escuela local o continuar en el mismo programa en


el que está inscrito(a) actualmente.

El sistema reconocerá en qué escuela se encuentra actualmente y la mostrará en esta pantalla.

Seleccione **Sí**, su estudiante desea asistir a esta escuela y no solicitará ningún otro programa de las opciones existentes.

Seleccione Continuar.




En Español |  Select Language ▼

HOME PARENT/GUARDIAN INFORMATION NEXT STEPS ANNUAL FORMS [LOGOUT](#)

Progress

40%

 Intent to Enroll

Based on our records, it looks like **Archie** is set to attend **Zilker Elementary School** in grade **Pre-K3** for the 2024-2025 year. Does **Archie** intend to enroll at this school for the following school year?

Zilker Elementary School

1900 Bluebonnet Ln.
Austin, TX 78704
(512) 414-2327

<https://zilker.austinschools.org/>

☒ Yes, your student would like to attend this school and will not be applying for any other program options.


☐ Your student would like to apply to an application-based program or apply to other schools.

Back

Continue

© 2023 Austin Independent School District

Una vez que haya indicado su intención de inscribir a su estudiante, recibirá un correo electrónico de confirmación e información sobre los próximos pasos.



En Español |

Select Language ▼

HOME

PARENT/GUARDIAN INFORMATION

NEXT STEPS

ANNUAL FORMS

LOGOUT

Progress

100%



Intent to Enroll Confirmation

Thank you for indicating your plans for the 2024-2025 school year. When the Annual Forms window opens, please log back in to complete your forms. **Your enrollment will not be finalized until you complete these steps.**

Zilker Elementary School

1900 Bluebonnet Ln.
Austin, TX 78704
(512) 414-2327

Home

© 2023 Austin Independent School District

Paso 10, Opción 1: Completar los Formularios Anuales

Se habrá concluido el proceso de registro una vez que haya completado sus formularios anuales.

Por favor envíe sus formularios en un plazo de 4 semanas a partir de la recepción del correo electrónico de confirmación de su intención de inscribirse.

ATTENTION: Please navigate to [Annual Forms](#) and Submit your Student's Annual Forms to complete their enrollment and registration.

ATTENTION: Please navigate to [Next Steps](#) and Complete your Student's Next Steps to finish their application.

Welcome to Enroll Austin!

There is no preference given to an application submitted earlier than another application within Priority Registration.

To apply to a school for the 2024-2025 school year, please proceed by clicking on the "Start" button for your student below.

If you have an existing Austin ISD student who is not linked to your account, please click to "add them to your account" on the bottom of the page.

The Enroll Austin application window is open from **November 8th to February 6th**.

Enroll

All applications for School Year 2024-2025 must be complete by **February 6, 2024** to be considered in the Priority Registration assignment process.

Assignment Results


All applicants will be notified of the results of the Priority Registration for the Enroll Austin process the **week of March 4th**.


Annual Forms


Parents will be required to complete their annual forms process for School Year 2024-2025 as seats are confirmed.


Student Test Annual Forms


2024-2025


 Additional Student Information Form
Status: Not Started ✖
[Start](#)


 Consent Form
Status: Not Started ✖
[Start](#)


 Foster Military Form
Status: Not Started ✖
[Start](#)


 Health Form
Status: Not Started ✖
[Start](#)

 Student Residency Form
Status: Not Started ✖
[Start](#)

 Income Verification Form
Status: Not Started ✖
[Start](#)

 Migratory Employment Form
Status: Not Started ✖
[Start](#)

 Informational Form
Status: Not Started ✖
[Start](#)

 Supporting Documentation
Status: Not Started ✖
[Start](#)

[Submit All Forms](#)

Paso 8, Opción 2: Solicite su admisión en hasta siete diferentes escuelas o programas.

El sistema reconocerá en qué escuela se encuentra actualmente y la mostrará en esta pantalla.

Seleccione si su estudiante desea inscribirse en un programa que requiere solicitud de admisión, o aplicar a otras escuelas.

Progress

40%



Intent to Enroll

Based on our records, it looks like Archie is set to attend **Zilker Elementary School** in grade **Pre-K3** for the 2024-2025 year. Does Archie intend to enroll at this school for the following school year?

Zilker Elementary School

1900 Bluebonnet Ln.
Austin, TX 78704
(512) 414-2327

<https://zilker.austinschools.org/>

- ☒ Yes, your student would like to attend this school and will not be applying for any other program options.
- ☐ Your student would like to apply to an application-based program or apply to other schools.

Back

Continue

Paso 9, Opción 2: Seleccione las escuelas a las que desea aplicar

Verá un listado de las escuelas a las que su hijo(a) es elegible para asistir. Utilice las casillas de verificación para seleccionar las escuelas a las que su hijo(a) desea aplicar.

Asegúrese de leer toda la información que aparece en esta página. Si tiene preguntas relacionadas con el transporte, consulte el enlace de **Bus Stop Finder** (Buscador de paradas de autobús) para asegurarse de que entiende qué transporte, si lo hay, está disponible en las escuelas a las que desea aplicar.



Select Your School(s)

On this page, you will select the schools that your student is interested in attending.

Sasha's Enrollment Application

- Below are all the schools and programs that Sasha is eligible to apply to.
- Using the list below, please select at least one program Sasha would like to attend for the following school year. You may select up to **7 options on the application**.
- Your Neighborhood School has automatically been selected for you. You are always guaranteed a seat at your neighborhood school.
- Some Schools/ School Programs may not display if you have an Out Of District Address.
- Questions about transportation? [Check out Bus Stop Finder](#).
- PreK-4 applicants will receive preference at their neighborhood school.

My School Information

Neighborhood Austin ISD School: **Austin High School**

Current Austin ISD School: ***Not in AustinISD**

If an in-district student does not receive a seat at any of the schools selected, they are still eligible to attend their Neighborhood School.

Search by School Name

Selected Schools/ Programs

- LBJ Early College High School: Fine Arts
- McCallum High School: Fine Arts

Select	School/ Program Name	Info	Grades	Dist	Program Type	Website
<input type="checkbox"/>	Austin High School: Academies		9th-12th	1.65 mi	Academies	
<input type="checkbox"/>	Graduation Preparatory Academy (Travis)		9th-12th	2.72 mi	Alternative Education	
<input type="checkbox"/>	Travis Early College High School		9th-12th	2.72 mi	Early College	
<input type="checkbox"/>	Travis Early College High School: Dual Language (Spanish/English)		9th-12th	2.72 mi	Dual Language	
<input type="checkbox"/>	Travis Early College High School: P-TECH Hospitality & Tourism Management		9th-12th	2.72 mi	Early College	
<input type="checkbox"/>	Crockett Early College High School		9th-12th	2.85 mi	Early College	

[Back](#)[Continue](#)

Paso 10, Opción 2: Clasifique sus opciones

Seleccione las escuelas en el orden en que desee clasificarlas. Sus opciones aparecerán en la pantalla en orden numérico.

En todo momento puede reiniciar o deshacer cualquier opción seleccionada.

Cuando esté satisfecho(a) con su clasificación, seleccione Continuar.

Progress

60%

Rank Schools

Please rank your schools in the order of your preference.

This is your selected order, click continue to confirm:

Program Rankings:

1. McCallum High School: Fine Arts
2. LBJ Early College High School: Fine Arts

Undo

Restart

Back

Continue

Previously Ranked Programs:

1. McCallum High School: Fine Arts

Paso 11, Opción 2: Envíe su solicitud

Envíe su solicitud y consulte el resumen de la misma. Recibirá un correo electrónico de confirmación del envío de la solicitud.

Si hay alguna escuela específica que requiera "Próximos pasos", aparecerá un aviso en la página de inicio en el cual se le notificará lo que debe hacer en la pestaña Próximos pasos.

Progress

100%

Application Summary For Sasha

 Print

Student & Parent/Guardian Information

Student Name	Sasha Hardman
Email	lhardman+test@salesforce.com
Cell Phone Number	(703) 123-1234
Method(s) of Contact	Email
Experiencing homelessness/displacement	No
Street#/ Street Name	2108 BARTON HILLS DR
Apartment #	
City	Austin
State	TX
Zip Code	78704
Permission to receive text messages	No
Student First Name	Sasha
Student Middle Name	
Student Last Name	Hardman
Preferred Name/Nickname	
Student Cell Phone	

Paso 12, Opción 2: Sigüientes pasos de la Solicitud

Dependiendo del programa al que aplique su estudiante, es posible que tenga que completar pasos adicionales antes del 6 de febrero.

Éstos pueden incluir subir la recomendación de un profesor, subir los resultados de los exámenes o completar pasos específicos de un programa, como una audición.

Es muy importante que lea los siguientes pasos y entienda lo que cada campus o programa requiere para la solicitud. TODOS los elementos de las solicitudes deben presentarse antes del 6 de febrero, pero algunos campus pueden tener fechas límite más tempranas para audiciones, exámenes, etc.

Next Steps to Complete Application:

You have next steps! Please complete all of the items below in order for your Student's Application to be considered complete.

Teacher Recommendation*

Status: Not Sent

Start



Upload Documents*

Status: Incomplete

Upload



McCallum High School: Fine Arts*

Status:

McCallum High School Fine Arts requires that selected Students must complete an audition prior to admission decision. Please navigate here to view the required next steps: <https://mccallumfinearts.austinschools.org/apply>

Paso 13, Opción 2: Completar Formularios Anuales


Los resultados del proceso de asignación de escuela se compartirán la semana del 4 de marzo.

Una vez que su hijo(a) haya recibido la confirmación del lugar asignado, podrá completar los formularios anuales.


Debe completar los formularios antes del 26 de marzo para conservar el lugar en el campus que se le ha ofrecido.

Student Test Annual Forms


2024-2025

 **Additional Student Information Form**
Status: Not Started ✖


Start

 **Consent Form**
Status: Not Started ✖


Start

 **Foster Military Form**
Status: Not Started ✖


Start

 **Health Form**
Status: Not Started ✖


Start

 **Student Residency Form**
Status: Not Started ✖


Start

 **Income Verification Form**
Status: Not Started ✖


Start

 **Migratory Employment Form**
Status: Not Started ✖

Start

 **Informational Form**
Status: Not Started ✖

Start

 **Supporting Documentation**
Status: Not Started ✖

Start

Submit All Forms